Catalog # CG1-H52P6




Source

Human CGRPR&RAMP1 Full Length Heterodimer Protein (VLP)(CG1-H52P6) is expressed from human 293 cells (HEK293). It contains AA Glu 23 - Asn 461 (CGRPR) & Cys 27 - Val 148 (RAMP1) (Accession # <u>Q16602-1</u> (CGRPR) & <u>O60894-1</u> (RAMP1)).

Predicted N-terminus: Asp & Trp

Molecular Characterization

Virus-like particles(VLPs) are formed by self-assembly of envelop/capsid proteins from viruses. Membrance Proteins can be constituted in-situ with VLPs produced from HEK293 cell cultures. These VLPs concentrate conformationally intact membrane proteins directly on the cell surface and produce soluble, highconcentration proteins perfect for immunization and antibody screening.

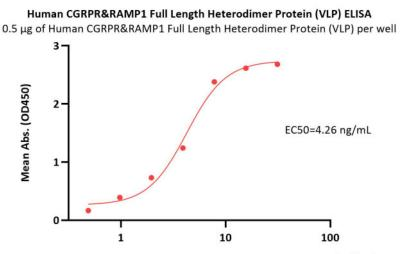


The VLPs provide the display of properly folded membrane proteins in their native cellular membrane in a compact size of 100~300 nm diameter (similar to the size of most viruses) making it optimal targets for dendritic cells in vivo and surface attachment for phage display.

Endotoxin

Less than 1.0 EU per μ g by the LAL method.

Bioactivity-ELISA



Formulation

The VLPs are highly immunogenic, so the immunization strategy should be optimized (antigen dose, regimen and adjuvant).

Supplied as 0.2 μ m filtered solution in PBS, Arginine, pH7.4 with trehalose as protectant.

Contact us for customized product form or formulation.

Shipping

This product is supplied and shipped with dry ice, please inquire the shipping cost.

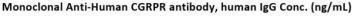
Storage

Please avoid repeated freeze-thaw cycles.

This product is stable after storage at:

- The product MUST be stored at -70°C or lower upon receipt;
- -70°C for 12 months under sterile conditions.

*The isotype control of empty/mock VLP (Cat. No. <u>VLP-N5213</u>) is sold separately and not included in protein, you can follow <u>this link</u> for product information.



Immobilized Human CGRPR&RAMP1 Full Length Heterodimer Protein (VLP) (Cat. No. CG1-H52P6) at 5 μg/mL (100 μL/well) can bind Monoclonal Anti-Human CGRPR antibody, human IgG with a linear range of 0.5-8 ng/mL (QC tested).



>>> www.acrobiosystems.com

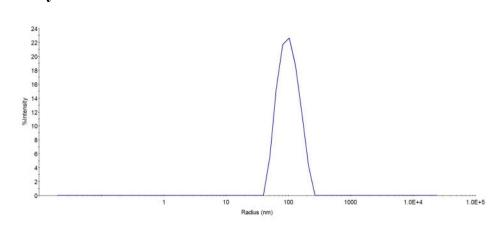
1/16/2024

Human CGRPR&RAMP1 Full Length Heterodimer Protein (VLP)

Catalog # CG1-H52P6

Arro A BIOSYSTEMS Surprise Inside!

Identity-DLS



The mean peak Radius of VLP is 95-120 nm with more than 95% intensity as determined by dynamic light scattering (DLS).

Background

This gene encodes the peptide hormones calcitonin, calcitonin gene-related peptide and katacalcin by tissue-specific alternative R splicing of the gene transcripts and cleavage of inactive precursor proteins. Calcitonin is involved in calcium regulation and acts to regulate phosphorus metabolism. Calcitonin gene-related peptide functions as a vasodilator and as an antimicrobial peptide while katacalcin is a calcium-lowering peptide. Multiple transcript variants encoding different isoforms have been found for this gene.

Clinical and Translational Updates

Please contact us via <u>TechSupport@acrobiosystems.com</u> if you have any question on this product.



>>> www.acrobiosystems.com

