

Synonym

CD71,TFRC,TFR,sTfR,TfR1,Trfr,T9,p90

Source

Biotinylated Human Transferrin R Protein, Fc,Avitag(TFR-H82F3) is expressed from human 293 cells (HEK293). It contains AA Cys 89 - Phe 760 (Accession # P02786-1).

Predicted N-terminus: Pro

Molecular Characterization



This protein carries a human IgG1 Fc tag at the N-terminus, followed by an Avi tag (AvitagTM).

The protein has a calculated MW of 103.3 kDa. The protein migrates as 110-130 kDa when calibrated against <u>Star Ribbon Pre-stained Protein Marker</u> under reducing (R) condition (SDS-PAGE) due to glycosylation.

Labeling

Biotinylation of this product is performed using AvitagTM technology. Briefly, the single lysine residue in the Avitag is enzymatically labeled with biotin.

Protein Ratio

Passed as determined by the HABA assay / binding ELISA.

Endotoxin

Less than $1.0 \ EU$ per μg by the LAL method.

Purity

>95% as determined by SDS-PAGE.

Formulation

Lyophilized from 0.22 μm filtered solution in PBS, pH7.4 with trehalose as protectant.

Contact us for customized product form or formulation.

Reconstitution

Please see Certificate of Analysis for specific instructions.

For best performance, we strongly recommend you to follow the reconstitution protocol provided in the CoA.

Storage


For long term storage, the product should be stored at lyophilized state at -20°C or lower.

Please avoid repeated freeze-thaw cycles.

This product is stable after storage at:

- -20°C to -70°C for 12 months in lyophilized state;
- -70°C for 3 months under sterile conditions after reconstitution.

SDS-PAGE



Biotinylated Human Transferrin R Protein, Fc, Avitag on SDS-PAGE under reducing (R) condition. The gel was stained with Coomassie Blue. The purity of the protein is greater than 95% (With <u>Star Ribbon Pre-stained Protein Marker</u>).

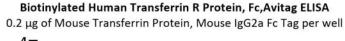
Bioactivity-ELISA

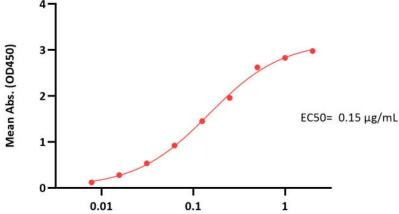


Biotinylated Human Transferrin R / CD71 Protein, Fc,Avitag™









Biotinylated Human Transferrin R Protein, Fc, Avitag Conc. (μg/mL)

Immobilized Mouse Transferrin Protein, Mouse IgG2a Fc Tag (Cat. No. TRN-M525b) at 2 μ g/mL (100 μ L/well) can bind Biotinylated Human Transferrin R Protein, Fc,Avitag (Cat. No. TFR-H82F3) with a linear range of 0.0078-0.5 μ g/mL (QC tested).

Background

CD antigen CD71 is also known as Transferrin receptor protein 1, TfR, sTfR, p90, TfR1, Trfr, which belongs to the peptidase M28 family and M28B subfamily. CD71 /TFR contains one PA (protease associated) domain. CD71 / TfR1 is required for iron delivery from transferrin to cells. CD71 is a potential new target in cases of human leukomia & lymphoma. CD71 /TFRC / TfR has been shown to interact with GABARAP and HFE.

Clinical and Translational Updates

